TAKE HOME SEL PACKET

includes:

- Calming Scavenger Hunt (from the Calm—a—Llama workbook)
- Breathing Strategies Page (from SEL workbooks)
- Things I can control or let go
- Positive self talk (from the Self-esteem resource)
- 50 Reasons to be Thankful (from "Plate full of Thanks")
- Weekly Gratitude Journal page (from "Latte gratitude")
- Hygiene tips coloring page (from SEL brochures)

The Courseling Leacher Brandy © 2014

INNHUTER HANLES WHYTT-W-WINDS

How many can you complete?





MINDFUL BREATHING:

Think of something that you love or that is a blessing in your life. Use your 5 senses to think about it more deeply. Does it have a smell, a taste, or a feeling? Can you hear or see it? Think of those things for a moment.

Now, take in a deep breathe while repeating the name of this blessing.

Breathe out slowly while imagining this thing that brings you joy.

Repeat this each day with a new blessing

IN - HOLD - OUT BREATHING

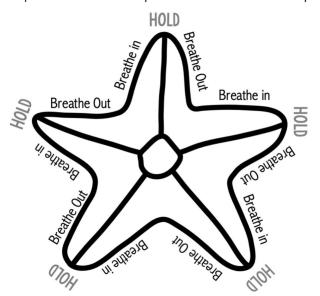
Inhale through your nose while counting to 5 Hold it while counting to 6 Exhale through your mouth while counting to 7

SQUEEZE AND BREATHE

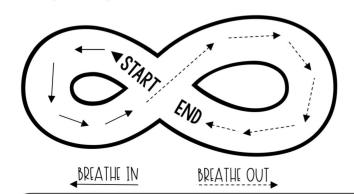
- Find a stress ball, play doh, or other soft object to squeeze.
- 2. Take in a deep breath as you squeeze.
- 3. Breathe out slowly as you let go.

STARFISH BREATHING:

Breathe in as you trace up the star. Hold at the tip. Breathe out as you trace down. Go slowly.



Trace your finger around the race track. Breathe in while tracing the left side and out slowly while tracing the right side. (repeat daily)





BELLY BREATHING:

Switch the focus of your breathing from your chest to your belly. Place one hand on your chest and one on your belly. Take a deep breathe. Notice your belly rise. Breathe out. Notice your belly fall.

BREATHE THE RAINBOW

Imagine the color of the rainbow.

Take a deep breath while imagining you are breathing in each color.

<u>Red</u>: Breathe deeply through your nose, the warming calm of the color red. Hold it and feel the warmth in your chest. Blow that warmth back into the room, slowly with your mouth.

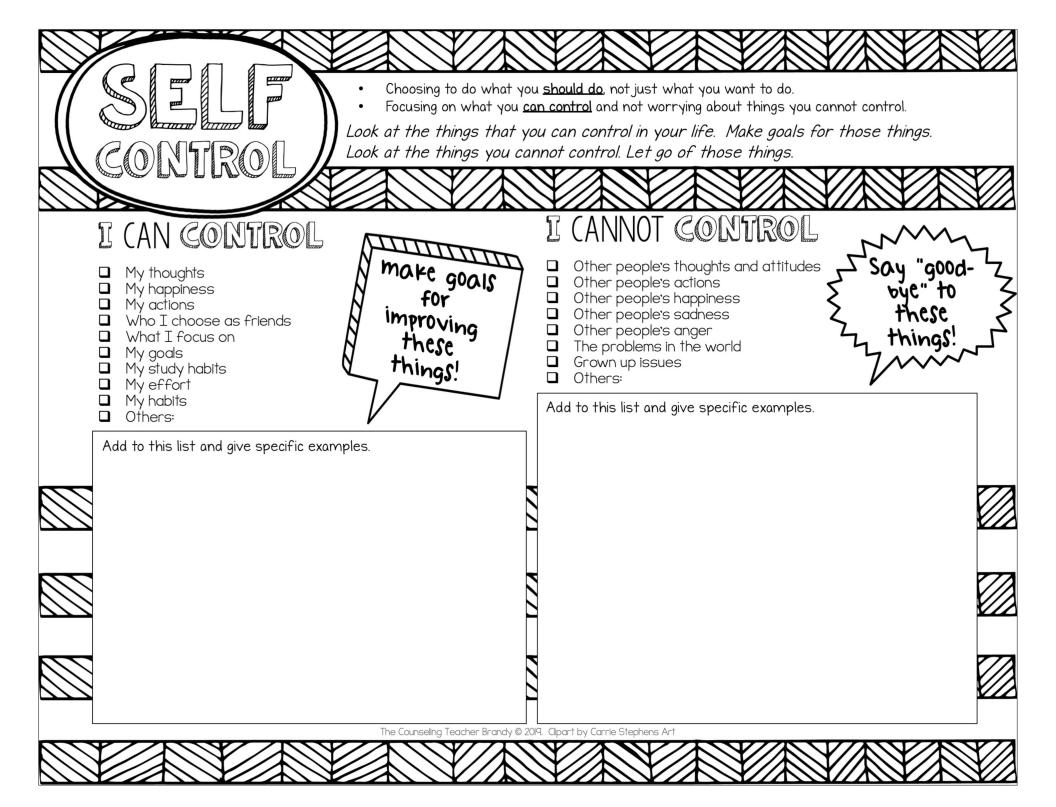
<u>Orange</u>: Breathe in the zesty excitement of the color orange in through your nose.. Hold it and feel the tingling joy in your heart. Blow that joy slowly back into the room with your mouth.

<u>Yellow</u>: Breathe deeply through your nose, the glowing rays of the color yellow. Hold it like sunshine beaming down on your face. Blow those rays back into the room, slowly with your mouth.

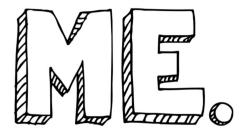
<u>Green</u>: Breathe in the morning dew of the color green through your nose.. Hold it and feel the feeling of a new morning in my arms. Blow the freshness of a new start back into the room with your mouth.

<u>Blue</u>: Breathe in the calming waves of the color blue. Hold it like you are floating on the top of that wave. Let that wave crash as you blow it's calmness back into the room with your mouth.


<u>Purple</u>. Breathe in the loving embrace of the color purple. Hold it like a tight hug for a moment. Blow the love of that hug slowly out of your mouth, back into the room.

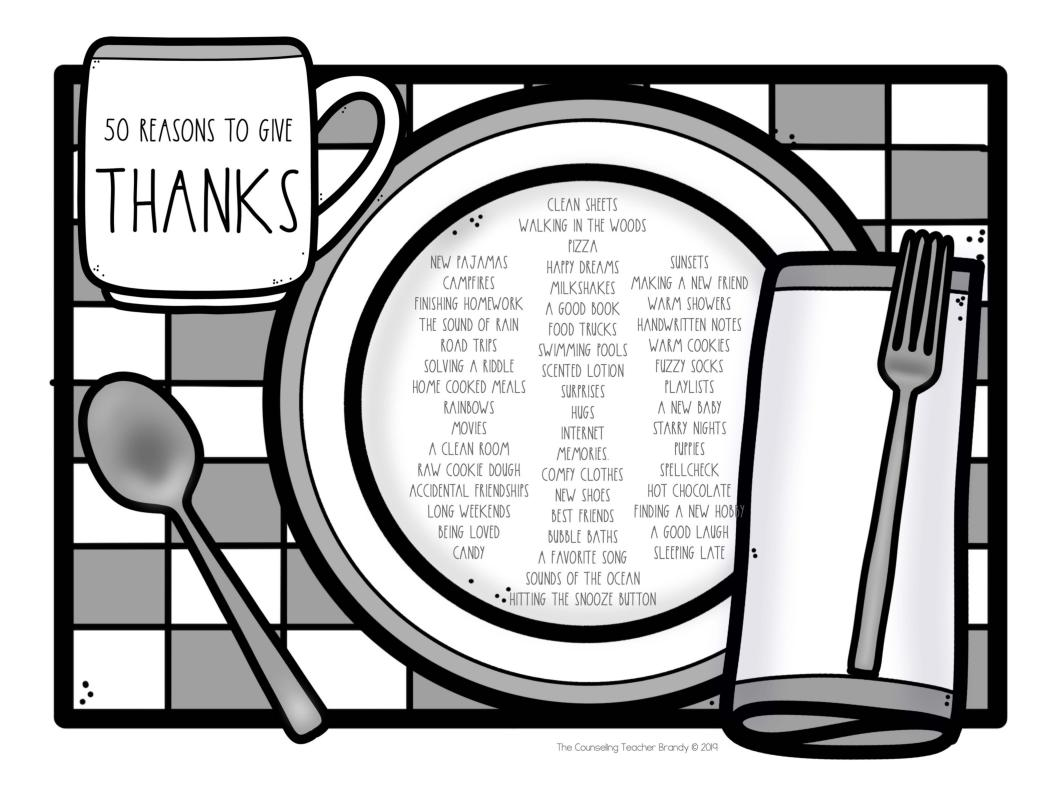


POSITIVE WORDS TO DESCRIBE




Write words all over the page that describe you!






A WEEK OF Thanks MONDAY TUESDAY MEDNESDAY THURSDAY FRIDAY "Gratitude is the healthiest of all human emotions. The more you express gratitude for what you have, the more likely you will have even more to express gratitude for." -Zig Ziglar Laffe The Counseling Teacher Brandy © 2018



The pages in this resource came from the following listings on TPT:



https://www.teacherspayteachers.com/Product/Calm-a-Llama-Worry-Workbook-2nd-Edition-5285504



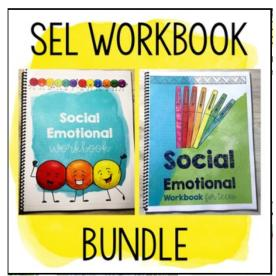
https://www.teacherspayteachers.com/Store/The-Counseling-Teacher-Brandy/Order:Most-Recent/Search:social+emotional+brochures



https://www.teacherspayteachers.com/ Product/Self-Esteem-Worksheets-and-Presentation-1784307 The pages in this resource came from the following listings on TPT:



https://www.teacherspayteachers.com/Product/Mindfulness-and-Growth-Mindset-Bell-Ringer-Bundle-K-12-5326152



https://www.teacherspayteachers.com/Product/Social-Emotional-Learning-Workbook-Bundle-Grades-2-12-4937797

GIVING THANKS



https://www.teacherspayteachers.com/Product/Giving-Thanks-Bundle-4977880

Clip art and Font Credits:



https://www.teacherspayteachers.com/Store/Carriestephensart



https://www.teacherspayteachers.com/Store/Bricks-And-Border



https://www.teacherspayteachers.com/Store/Sarah-Pecorino-Illustration



https://www.teacherspayteachers.com/Store/Educlips



https://www.teacherspayteachers.com/Store/Kimberly-Geswein-Fonts



https://www.teacherspayteachers.com/Store/Amy-Groesbeck



https://www.teacherspayteachers.com/Store/Artifex



https://www.teacherspayteachers.com/Store/Digi-Web-Studio



https://www.teacherspayteachers.com/Store/Jellyjams

about the author

I am a school counselor at a middle school in Germantown, TN. My department was awarded RAMP from the American School Counselling Association for being a Recognized ASCA Model Program.



I have worked in a K-8 setting since 2007. Before becoming a counselor, I taught 2^{nd} grade, 4^{th} grade, 8^{th} grade Social Studies, 8^{th} Grade Language Arts, and 8^{th} grade Science. I enjoy creating products that will empower students and help them to become the best version of themselves.

Questions / Comments

Please contact me, Brandy, at thecounselingteacher@amail.com

Feedback for TPT credit

Go to "My Purchases" on your TPT account to leave feedback to earn credits to use for future purchases.

Jerms of Use

You are purchasing a <u>one-user license</u> for use in a single setting. If you know other school staff who would like to use the product, you have two options. First, you can tell them to visit The Counseling Teacher's TPT Store and make a purchase of their own. A second option is to purchase discounted additional user licenses when you first purchase the product. You can then legally share that purchased product with as many staff members as licenses you purchased.

YOU MAY:

- Use this item for your own personal use.
- · Use this item with students.
- Copy this item for your own use with students.
- Offer on your school website for families to access at home.

© Copyright 2017. All rights reserved. Permission is granted to copy pages specifically designed for student and counselor use by the original purchaser. The reproduction of any other part of this product is strictly prohibited. Copying any part of this product and placing it on the Internet in any form is strictly forbidden. Doing so is a violation of the Digital Millennium Copyright Act (DCMA).

The Counseling Teacher / Brandy Thompson © 2017

((**B**>)X((**B**>>>X(<((**4**)X(**B**>>)